

ATLANTE ANTONIO CITTERIO 2020 SOFAS

ATLANTE | ANTONIO CITTERIO | 2020

SOFA - SECTIONAL SOFA - OTTOMAN

Structure in burnished, matt titanium 710 316 stainless steel or with epoxy-powder-coat finish in the following colors: white 100, wine red 405, khaki green 705, grey 715 or with embossed lacquered finish in white 300, sand 310, brick 320, sage green 330, terracotta 325, forest green 335, charcoal 350 and upholstered with water-repellent elastic webbing in the following colors: sand 9001, grey 9003, anthracite 9005 or black 9009 color, salt and pepper 9017

Seat cushion in polyester fiber with insert in single-density crushproof material, covered in water repellent fabric

Backrest/armrest in 316 stainless steel with molded polyurethane and dacron padding, covered with a protective laminated fabric

Optional cushions in polyester fiber and water-repellent upholstery; upon request, with upcharge

Table top in solid iroko wood with natural finish, stained grey, lacquered white, stained brown finish. Supports and screws in 316 stainless steel, spacers in die-cast zama epoxy powder-coat with transparent finish; or, in the following types of stone: porphyry, cardoso, lava stone, beola argentata

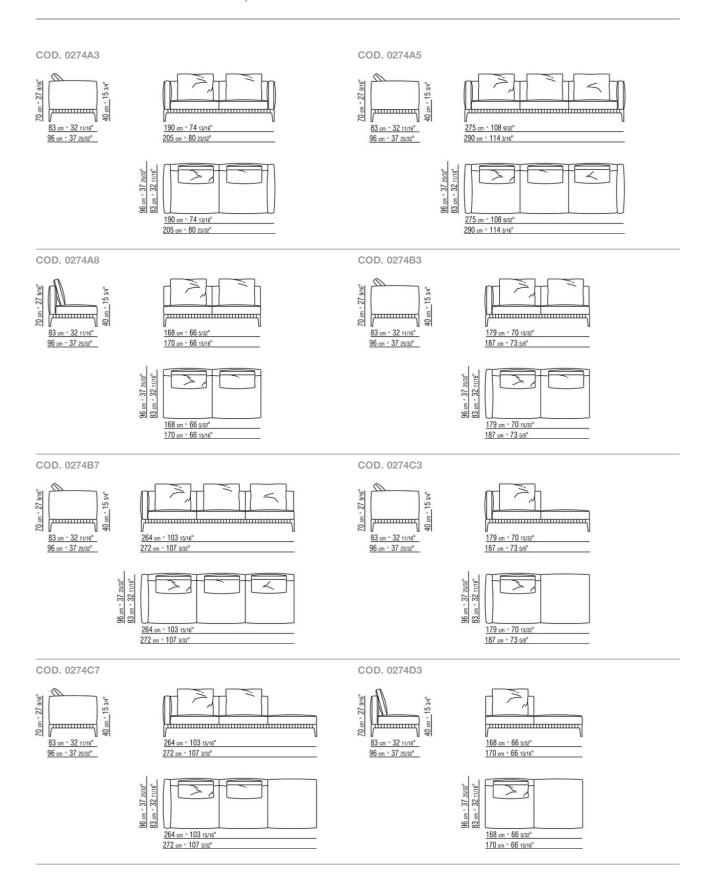
Feet in cast aluminum with burnished, matt titanium 710 or epoxy powder-coat finish in the following colors: white 100, wine red 405, khaki green 705, grey 715 or with embossed lacquered finish in white 300, sand 310, brick 320, sage green 330, terracotta 325, forest green 335, charcoal 350. Feet rest on tips made of thermoplastic material

Upholstery in removable fabric
Upholstery piping tailoring includes
grosgrain piping that can be crafted in all
the colors on the sample board
Cover in waterproof material; cover is upon

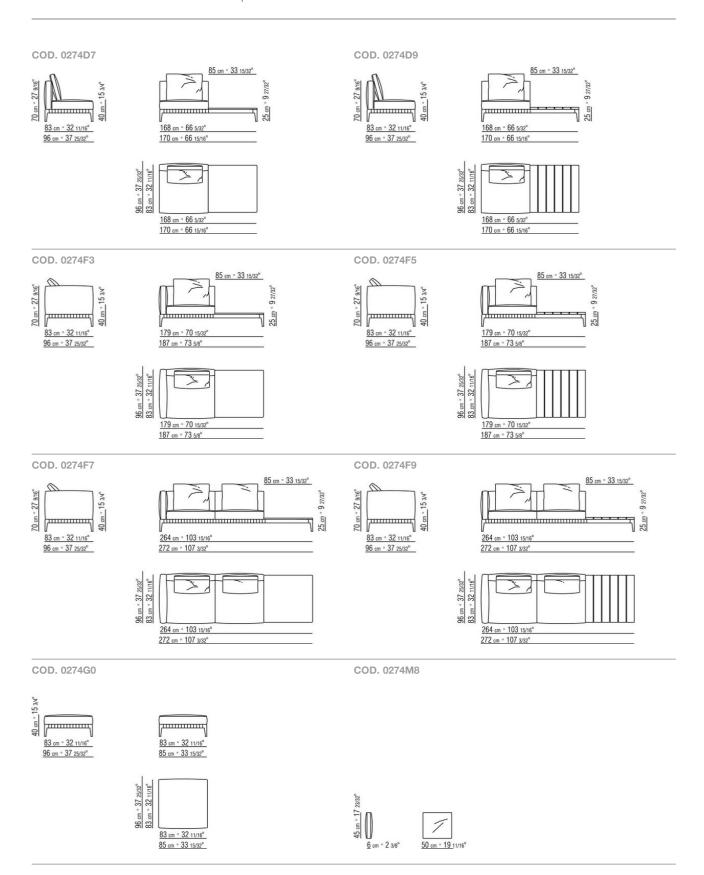
request, with upcharge

STAND-ALONE SOFAS

TECHNICAL DRAWINGS | ATLANTE



TECHNICAL DRAWINGS | ATLANTE

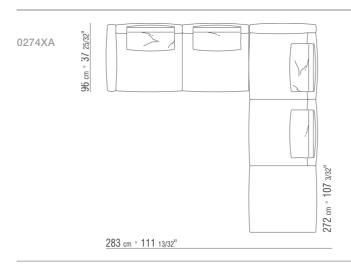


TECHNICAL DRAWINGS | ATLANTE

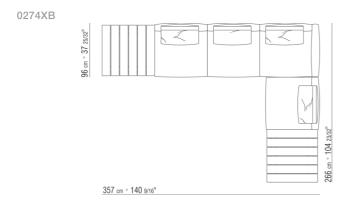
COD. 0274M9



COMPOSITIONS | ATLANTE



N.1 COD.0274B3 - END UNIT L CM.187 x96 N.1 COD.0274C7 - LONG CORNER L CM.272 x96



N.1 COD.0274D8 - END UNIT W | WOODEN TABLE CM.170 x96

N.1 COD.0274B2 - END UNIT R CM.187 x96 N.1 COD.0274D9 - END UNIT W | WOODEN TABLE CM.170 x96